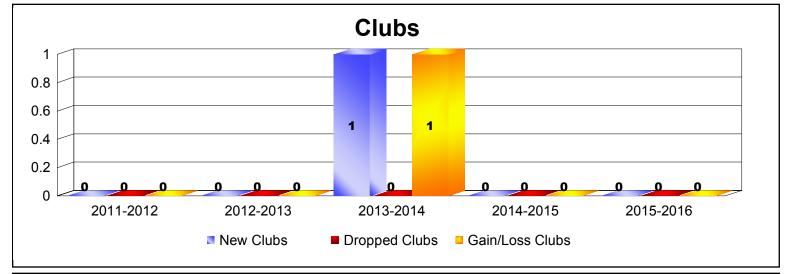
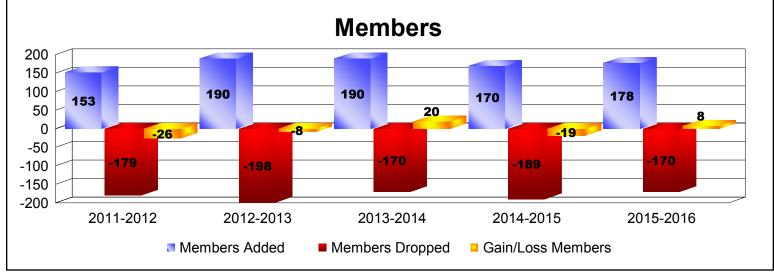
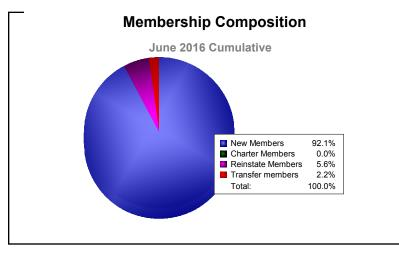
District 37

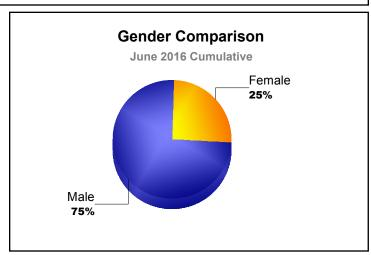
As of June 2016 Cumulative

| Year | New Clubs | Dropped Clubs | Gain/ Loss Clubs | New Members | Charter Members | Reinstate Members | Transfer Members | Total Member Added | Total Members Dropped | Gain/ Loss Members |
|-----------|--------------|------------------|------------------------|----------------|--------------------|----------------------|---------------------|--------------------------|-----------------------------|--------------------------|
| 2011-2012 | 0 | 0 | 0 | 139 | 0 | 8 | 6 | 153 | -179 | -26 |
| 2012-2013 | 0 | 0 | 0 | 172 | 0 | 12 | 6 | 190 | -198 | -8 |
| 2013-2014 | 1 | 0 | 1 | 157 | 21 | 5 | 7 | 190 | -170 | 20 |
| 2014-2015 | 0 | 0 | 0 | 157 | 0 | 6 | 7 | 170 | -189 | -19 |
| 2015-2016 | 0 | 0 | 0 | 164 | 0 | 10 | 4 | 178 | -170 | 8 |
| Average | 0 | 0 | 0 | 158 | 4 | 8 | 6 | 176 | -181 | -5 |









MBR0065 Page 1 of 1 9/15/2016 10:45:12AM